

# Monthly Report on Tourism in **Buenos Aires City**

# **JULY I 2018**

#### **BUENOS AIRES CITY TOURIST BOARD**

#### **President**

Gonzalo Robredo

Director of Market Intelligence and Observatory

Federico Esper

Head of Market Intelligence and Big Data

Matías Belacín

Analysis, content and data mining

Helena Braunstein, Jonathan Nuñez, Florencia Rocha, Ailín Simonelli and Federico Zerba

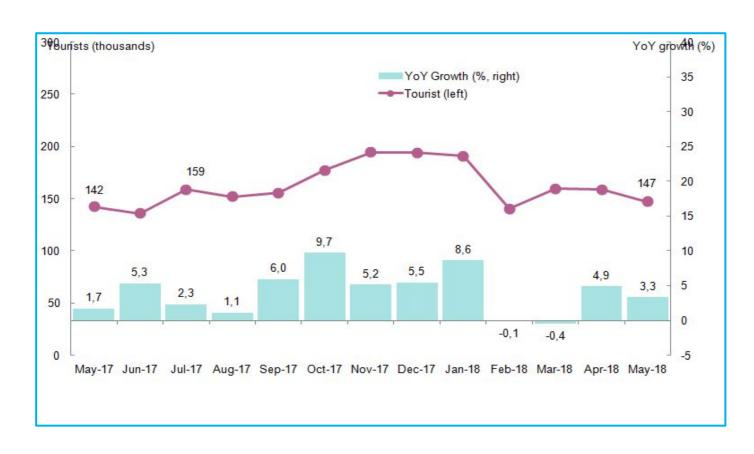


Intelligence and Observatory



## I. INTERNATIONAL TOURISM > EZEIZA AND JORGE NEWBERY

INTERNATIONAL TOURIST ARRIVALS IN BUENOS AIRES AND INTERANNUAL VARIATION (BY %) BY MONTH. MAY 2017 - MAY 2018.





- In May 2018, 147,000 international tourists arrived in Buenos Aires by air (+3.3%). The growth was led by Europe (+21.7%), Chile (+13.4%), the US and Canada (+11%) and Rest of the World (+5.4%). Within Europe, France and the UK were particularly strong.
- International tourist overnight stays increased to 1.3m in May (+9%), and the average length of stay increased +5.6%, with the Chilean (+21%) and Brazilian (+14,7%) markets standing out.

# INTERNATIONAL TOURIST ARRIVALS IN BUENOS AIRES BY REGION OF ORIGIN. MAY 2018.

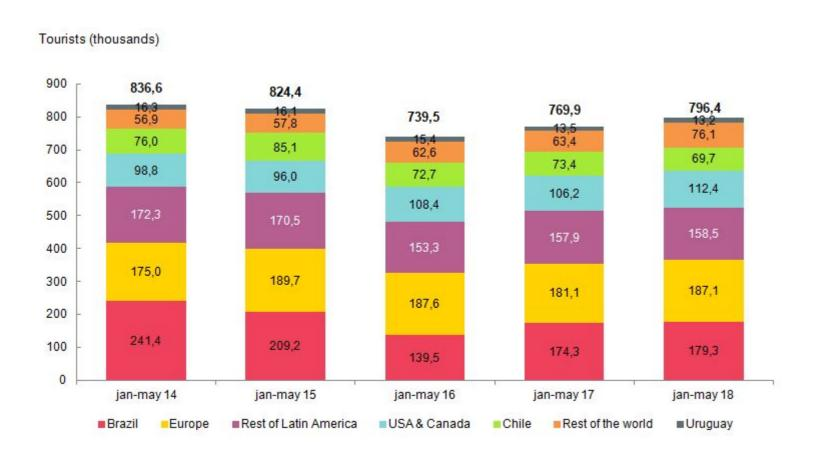
Origin	May 2018			January - May 2018		
	Tourists	YoY growth (%)	Share (%)	Tourists	YoY growth (%)	Share (%)
Brazil	41,497	-7.6	28	179,302	2.8	23
Chile	16,722	13.4	11	69,688	-5.1	9
Uruguay	3,358	-0.5	2	13,232	-2.2	2
USA & Canada	16,183	11.0	11	112,358	5.8	14
Rest of Latin America	30,208	-2.8	21	158,539	0.4	20
Europe	27,095	21.7	18	187,130	3.3	23
Rest of the world	12,121	5.4	8	76,110	20.1	10
TOTAL	147,184	3.3	100	796,359	3.4	100

### Department of Market Intelligence and Observatory

JULY | 2018

- The balance of the first five months of 2018 was positive with 796,000 tourist arrivals by air (+3.4% i.a., equivalent to 26,000 more visitors.) The biggest growth was in arrivals from Brazil (+2.8%), the US and Canada (+5.8%), Europe (+3.3%) and the Rest of the World (+20.1%), China and Australia making the biggest contributions in this category.
- Between January and May 2018 visitors spent more time in the city: overnight stays reached 7.3 million, 1.8% more than in the same period in 2017.

# INTERNATIONAL TOURIST ARRIVALS IN BUENOS AIRES, BY REGION. JAN-MAY 2014 to JAN-MAY 2018



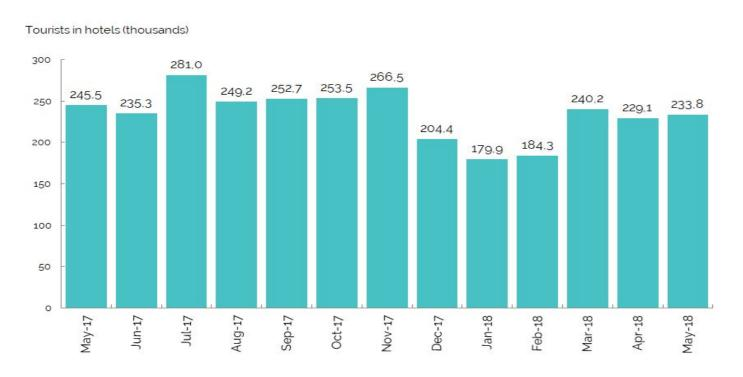




### Department of Market Intelligence and Observatory

### **II. NATIONAL TOURISM IN HOTELS**

### **ARGENTINE TOURIST HOTEL STAYS. MAY 2017 - MAY 2018**





- In May, 234,000 Argentine tourists stayed in hotels in Buenos Aires (-4.8% i.a.).
- The rate of room occupancy was 57.5% (+0.5 percentage points against May 2017). The increase was due a decrease in the number of rooms offered (-4% i.a.) and to more international tourists staying in hotels (+5.1%), which helped compensate for the decrease in local visitors.
- The accumulated occupancy rate for January May was 58%, 3 points higher than over the same period in 2017.

#### **ARGENTINE TOURIST HOTEL STAYS. MAY 2012 - MAY 2018**

### Tourists in hotels (thousands) 300 245.5 250 233.8 223.9 218.3 208.2 204.3 200 177.4 150 100 50 0 May-12 May-13 May-14 May-15 May-16 May-17 May-18